
cms evotech range

3/5-axis CNC machining centers (Z clearance up to 500 mm)





CMS is part of SCM Group, a technological world leader in processing a wide range of materials: wood, plastic, glass, stone, metal and composites. The Group companies operating throughout the world are reliable partners of leading manufacturing industries in various market sectors, including the furniture, construction, automotive, aerospace, ship-building, and plastic processing industries. SCM Group coordinates, supports and develops a system of industrial excellence in 3 large highly specialized production centers employing more than 4,000 workers and operating in all 5 continents. SCM Group can offer the most advanced expertise worldwide in the design and construction of machinery and components for industrial processing.

CMS SpA manufactures machinery and systems for processing composite materials, carbon fiber, aluminum, light alloys, plastic, glass, stone, and metals. It was established in 1969 by Pietro Aceti, with the aim of offering customized and state-of-the-art solutions based on an in-depth understanding of customers' production needs. Significant technological innovations originating from substantial investments in research and development and take-overs of premium companies have led to constant growth in the various sectors.

Adaptable.

nnovative.

Efficient solutions.

The AGILE way for FLAT PLASTIC cutting.

Global.


Lean.



CMS Plastic Technology produces CNC machining centers, panel saws and thermoforming machines for processing plastic materials, offering technologically advanced solutions. The brand was established thanks to the winning synergy between the technical and industrial experience in thermoforming of the long-standing company Villa, founded in 1973, and the well-established know-how of CMS in milling. Thanks to constant investments in research and innovation, CMS Plastic Technology is recognized as a single partner for the entire process: from thermoforming to trimming, up to the production of models and molds, to guarantee maximum productivity.

CMS Plastic Technology is a leader in several sectors such as automotive, aerospace, earthmoving machines, caravans, buses, railway industry, bathtub production, technical articles, visual communication, mechanical components and





hs evotech range

TECHNICAL FEATURES OVERVIEW of the evotech 250	4-3
TECHNICAL FEATURES OVERVIEW of the evotech 400	6-7
TECHNICAL FEATURES OVERVIEW of the evotech 500	8-9
ARCHITECTURE	10-11
TOOL MAGAZINES	12-13
MULTIFUNCTION WORKTABLES	14-13
SAFETY SYSTEMS	16
CONFIGURATION OPTIONS	17
OVERALL DIMENSIONS	18
TECHNICAL DATA	19
DIGITAL SERVICES	20-21
THE RANGE	22-23



TECHNICAL FEATURES OVERVIEW

cms evotech 250


3/5-axis CNC machining centers (Z clearance up to 500 mm)

KEY BUYER BENEFITS

- + 3- and 5-axis machining centers with mobile gantry structures specifically for machining **plastics and advanced materials**, featuring a **rigid**, **stable structure**.
- + Spindles of up to 15 kW and 24,000 rpm ensure, **exceptional removal capacity** and unique levels of precision and finish under all conditions
- + The aluminum worktable offers **perfect flatness**, ensures **clamping precision**, **advanced nesting** machining and the most **demanding machining of engineering parts**
- + A gantry structure driven by dual motors with high dynamics. Dedicated solution for machining plastics and advanced materials



Syncron electronic copier Vertical machining at constant depth with the Syncron device, which copies the workpiece surface through synchronized Z-axis motion.



TECHNOLOGICAL BENEFITS FOR MACHINING PLASTICS

Coaxial mechanical presser, indispensable for clamping small workpieces and machining engineering parts from plastic sheets.



Excellent cleanliness of the machine and its surroundings thanks to the dual coaxial suction hood, which can extract chips and dust under all working conditions.

Side magazine with up to 12 positions.





The most flexible solution for any plastic part clamping requirements.
Suitable for any workpiece reference and clamping needs.



32-position chain magazine anchored to the moving gantry, developed for handling large and heavy tools. Maximum operator safety with compact bumper guards.

Complete absence of vibration even at high speeds with the gantry structure driven by dual motors. Dedicated solution for machining plastics and advanced materials.

TECHNICAL FEATURES OVERVIEW

TECHNOLOGICAL BENEFITS FOR MACHINING PLASTICS





Excellent cleanliness of the machine and its surroundings thanks to the dual coaxial suction hood, which can extract chips and dust under all working conditions.




Accuracy of the 5 axes is guaranteed by the RTCP (Rotation Tool Center Point) setting device, which automatically resets the operating unit parameters via a self-calibration system. An indispensable solution for getting the most out of 5-axis machining, especially for engineering parts and components made of advanced materials.

Multifunction worktable suitable for any workpiece reference and clamping needs. Maximum safety for the operator thanks to compact bumper guards. Complete absence of vibration even

at high speeds
with the gantry
structure driven
by dual motors.
Dedicated solution for
machining plastics
and advanced
materials.

TECHNICAL FEATURES OVERVIEW

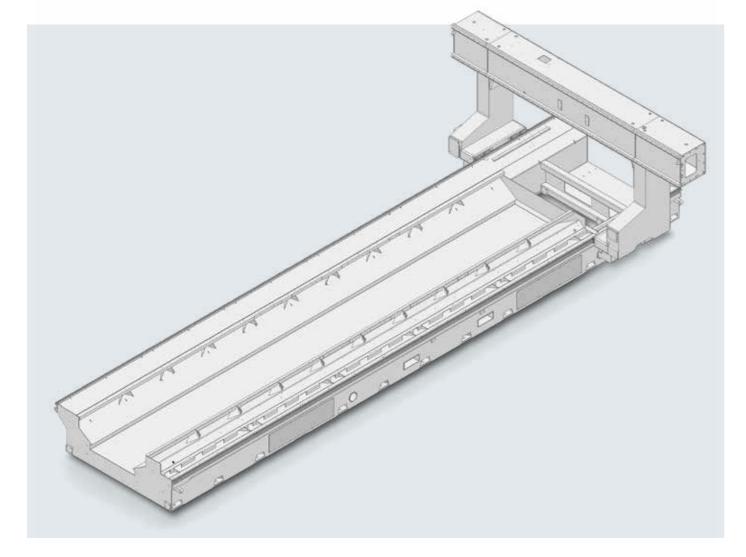
TECHNOLOGICAL BENEFITS FOR MACHINING PLASTICS AND ADVANCED MATERIALS

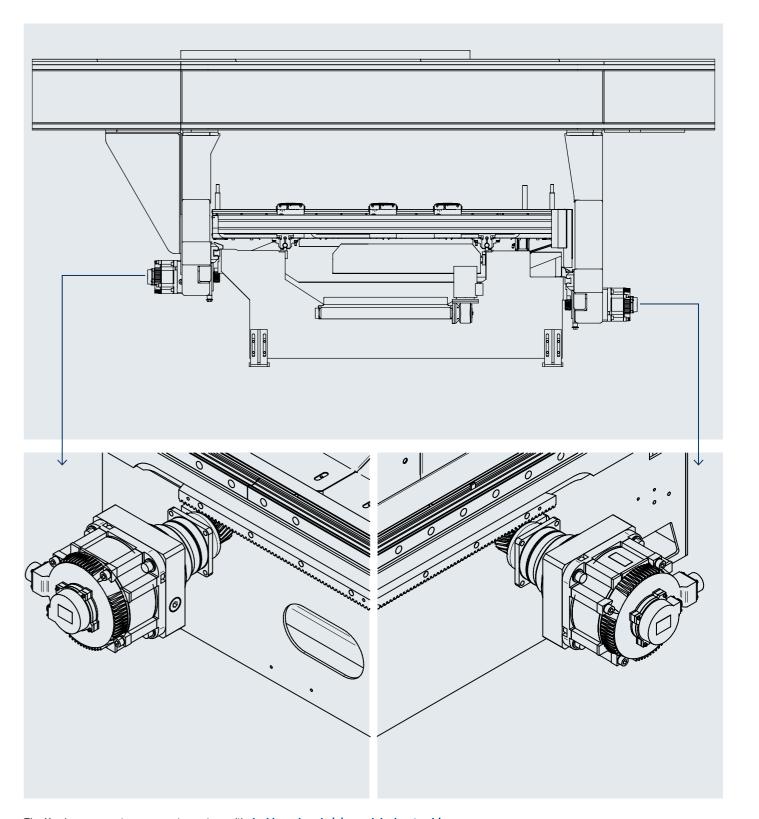


ADVANCED ENGINEERED STRUCTURE SPECIFICALLY FOR MACHINING PLASTICS

MOVING GANTRY STRUCTURE

The evotech range of machines is designed with a robust and compact mobile gantry structure that ensures the highest quality finish, efficiency and productivity standards.





The X axis movement uses a gantry system with **double rack and pinion and dual motor drive**, to ensure the highest movement precision and speed needed when machining of plastics and advanced high-tech materials.

TRC TOOL MAGAZINES

cms evotech range

3/5-axis CNC machining centers (Z clearance up to 500 mm)





24 or 16 positions
Circular magazine anchored to the moving gantry so that all tools are always available.

MACH 5

This device performs a tool change in just five seconds, drastically reducing downtime time.





RAPID 12 ON-BOARD
12 positionsi
Circular magazine located of

Circular magazine located on the operating unit to perform main spindle tool changes during drilling operations.



TR 12
12 positions
Maximum efficiency with a linear magazine to the right of the worktable.

MULTIFUNCTION WORKTABLE

cms evotech range

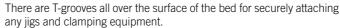
3/5-axis CNC machining centers (Z clearance up to 500 mm)



MULTIFUNCTION WORKTABLE

The aluminum worktable ensures maximum machining reliability. It features perfect flatness and ensures clamping and machining precision during both nesting and machining of components made from advanced materials.







The vacuum system passes directly inside the aluminum extrusions and is distributed via a grid of channels and holes arranged on a pitch of 120 mm over the entire worktable surface.



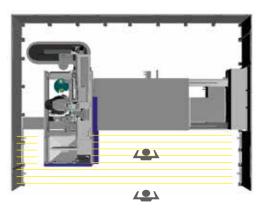


The worktable can be configured with countless types of MPS suction cups, adding or removing them easily to suit the type and geometry of the workpieces to be clamped. An ideal solution for making engineering parts from plastics.



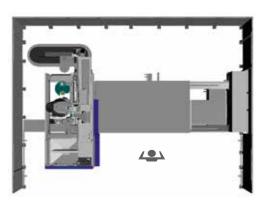
SAFETY SYSTEMS

The operating unit is protected by compact bumpers so that the entire available worktable can be exploited by placing multiple workpieces on it at the same time.



PRO-SPEED

The safety system with horizontal photocells and bumpers, combines maximum worktable accessibility with operator safety while loading and unloading the workpiece, without compromising maximum speed and productivity during machining.



PRO-SPACE

The bumper guard system on the moving gantry is designed to minimize the machine footprint, while ensuring the maximum operator safety with travel speeds up to 25 m/min.

CONFIGURATION OPTIONS

cms evotech range

3/5-axis CNC machining centers (Z clearance up to 500 mm)

	EVOTECH 250	EVOTECH 400	EVOTECH 500
PRISMA 5-Axis operating unit	✓	√	✓
3-axis operating unit	✓	\checkmark	-
BRC work unit	-	\checkmark	-
Drilling unit	✓	\checkmark	✓
Chip conveyor on the electrospindle	✓	\checkmark	✓
MACH 5 tool changing device	-	\checkmark	-
TRC 48 tool magazine	-	\checkmark	✓
TRC 32 tool magazine	✓	-	✓
RAPID 24 tool magazine	✓	\checkmark	✓
RAPID 16 tool magazine	\checkmark	\checkmark	✓
RAPID 12 ON-BOARD tool magazine	✓	√	✓
TR 12 tool magazine	\checkmark	\checkmark	✓

OVERALL DIMENSIONSMULTIFUNCTION WORKTABLE

TECHNICAL DATA

cms evotech range

3/5-axis CNC machining centers (Z clearance up to 500 mm)

			PRO-SPEED	PRO-SPACE	
X-Y-Z WORK AREA		A	В	В	С
EVOTECH 250					
3650 x 1320 x 250	mm	7550	5100	4240	2850
4970 x 1320 x 250	mm	8880	5100	4240	2850
6170 x 1320 x 250	mm	10220	5100	4240	2850
3650 x 1600 x 250	mm	7550	5500	4570	2850
4970 x 1600 x 250	mm	8880	5500	4570	2850
6170 x 1600 x 250	mm	10220	5500	4570	2850
EVOTECH 400					
3650 x 1600 x 350	mm	8520	5960	5250	3000
4970 x 1600 x 350	mm	9820	5960	5250	3000
6170 x 1600 x 350	mm	11250	5960	5250	3000
3650 x 2120 x 350	mm	8520	6500	5650	3000
4970 x 2120 x 350	mm	9820	6500	5650	3000
6170 x 2120 x 350	mm	11250	6500	5650	3000
EVOTECH 500					
3650 x 1600 x 500	mm	8440	5700	4670	3600
4970 x 1600 x 500	mm	9850	5700	4670	3600
6170 x 1600 x 500	mm	11130	5700	4670	3600
3650 x 2120 x 500	mm	8440	6260	5100	3600
4970 x 2120 x 500	mm	9850	6260	5100	3600
6170 x 2120 x 500	mm	11130	6260	5100	3600

		EVOTECH 250	EVOTECH 400	EVOTECH 500
AXES				
X-Y-Z axis max. speed (PRO-SPEED version)	m/min	60 - 60 - 30	90 - 90 - 30	95 - 90 - 30
X-Y-Z axis max. speed (PRO-SPACE version)	m/min	25 - 60 - 30	25 - 90 - 30	25 - 90 - 30
Workpiece Z-axis clearance (max.)	mm	250	350	500
OPERATING UNIT				
5-axis electrospindle power (max.)	kW	12	17	12
3/4-axis electrospindle power (max.)	kW	15	15	21
5-axis electrospindle rotation speed (max.)	rpm	24000	24000	24000
3/4-axis electrospindle rotation speed (max.)	rpm	24000	24000	24000
DRILLING UNIT				
Vertical and horizontal spindles (max.)	no.	30	30	26
Rotation speed	rpm	8000	8000	8000
TOOL MAGAZINES				
Tool magazine on the operating unit	positions	12	12	12
Rear tool magazine	positions	32	48	48
Side tool magazine	positions	12	12	_
Front tool magazine	positions	-	-	16
INSTALLATION				
Intake air consumption	m³/h	4430	4430	4430
Compressed air consumption (minmax.)	NI/min	350-550	350-550	350-550



Maestro active cnc Maestro active is our new interface. An operator can easily guide different machines as the Maestro active interface software maintains the same look&feel, icons and approach to interaction. The new interface has been specially designed and optimized for immediate use via a touch screen. Graphics and icons have been redesigned to make navigation simple and comfortable. **ZERO ERRORS** Improved productivity with built-in help and recovery procedures that reduce the possibility of operator error. **SOFTWARE**

Maestro cnc

THE SOFTWARE THAT MAKES **WORK EASIER**

CAD/CAM programming software for designing any production process. Developed in the Windows® environment, this advanced, simple and user-friendly sketching environment provides customers with all the tools they need for drawing parts and arranging them on the worktable, and managing the tools and related machining, all in a perfectly integrated and high-performance context, making programming very easy.

ADDITIONAL FUNCTIONS



Maestro pro view - Unique for 3D simulation

3D simulator that gives the users a three-dimensional model of their machine in order to view the machining processes that will be performed during production in advance on their PC in the office.



Maestro 3d - Unique for creating 3d objects

Integrated module for programming three-dimensional objects on 5-axis machining centers.



Maestro apps - Unique for know-how

Maestro apps is a library of immediately available and easy-to-use programming functions, developed specifically for machining parts from plastics.



Maestro msl connector - Full integration

Connect with third-party design software.

Maestro active cnc

REVOLUTIONARY **INTERACTION** WITH YOUR CMS **MACHINE TOOL FOR MACHINING PLASTIC**

Generating customizable reports by operator, shift, schedule, timeframe (and more) makes it

MAXIMUM CONTROL OF PRODUCTION PERFORMANCE

possible to monitor, optimize and improve production performance.

FULL KNOWLEDGE OF MACHINE EVENTS AND SHARING OF OPERATOR **EXPERIENCE**

Maestro active records maintenance, training and other events, tracking all activities within a database. The ability to comment and document all production events or notifications stores the operator's know-how and makes it available to the company.

ADVANCED PRODUCTION ORGANIZATION

Maestro active can configure different users with different roles and responsibilities depending on how they use the machine (e.g. operator, maintenance technician, administrator, ...). It is also possible to define work shifts on the machine and then measure the activities, productivity and events that occurred during each shift.

ABSOLUTE FINISHED PART QUALITY

With Maestro active, the quality of the finished part is no longer jeopardized by worn tools. The new Tool Life Determination System in Maestro active sends notification messages as the end of tool service life approaches, and recommends replacement at the most opportune time.

TOOLING? NO PROBLEM!

Maestro active guides the operator through tool magazine set-up, taking the programs to be executed into account

THE CMS PLASTIC TECHNOLOGY RANGE FOR PROCESSING PLASTICS





